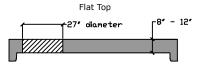
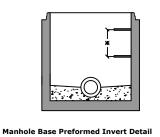
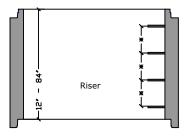
Side View



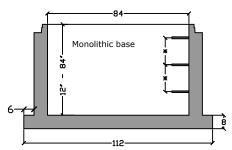
Flat Top 8" - 5.500 lb. 12" - 8,200 lb.



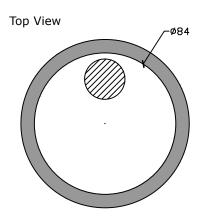
Custom Heights Available in all pieces



Riser Weights 12" - 2,400 lb. 24" - 4,800 lb. 36" - 7,300 lb. 48" - 9,600 lb. 60" - 12,000 lb. 72" - 14,500 lb. 84" - 16,900 lb.



Base Weights 12" - 9,300 lb. 24" - 11,700 lb. 36" - 14,100 lb. 48" - 16,500 lb. 60" - 18,900 lb. 72" - 21,300 lb. 84" - 23,700 lb.



Specifications

Concrete: 5,000 psi minimum 28 day compressive strength

Reinforcing: Per ASTM C478 with design calculations performed by a Licensed P.E. Minimum 2" cover of all reinforcing steel.

Pipe Penetrations: All pipe penetrations are placed according to job requirements.

Pipe Seals: All pipe boots will meet ASTM C 923.

Sealant: Sealant used will meet ASTM C 990.

Steps: On 16" centers unless otherwise specified.

Preformed Invert: As required by plans or governing specifications.

84" I.D. Precast Concrete Manhole Monolithic Extended Base Slab ASTM C-478 Compliant

C.R. Barger & Sons, Inc. P.O. Box 370 - Kingston TN 37763 Phone 888.882.5860 - BargerAndSons.com

6.302020

Drawn By: Eric Barger